SOLVENT EXTRACTION OF PALLADIUM(II) FROM ALKALINE CYANIDE SOLUTION BY THE DODECYL DIMETHYL-2-PHENOXYETHYL AMMONIUM BROMIDE

YAN. LIU, ZHANGJIE HUANG*, JINFEI LI, JING CHEN

School of Chemistry Science and Engineering, Yunnan University, Kunming 650091, China.

ABSTRACT

The direct extraction of $Pd(CN)_4^2$ from alkaline cyanide solutions with dodecyl dimethyl-2-phenoxyethyl ammonium bromide (DDPB) was investigated. Several factors affecting extraction efficiency, including DDPB concentration, modifier content, equilibrium time, phase ratio (O/A), pH and palladium concentration in aqueous phase, were studied. The results indicated that nearly all of the Pd(II) (>98%) was transferred from the aqueous phase into the organic phase. N-pentanol was the most appropriate modifier for the extraction of $Pd(CN)_4^2$. Palladium can be separated efficiently by DDPB over base metals (Fe ,Co, Ni and Cu) from alkaline cyanide medium. The extraction was quite fast and equilibrium could be established within 3 min. Most of Pd(II) (>96%) in the organic phase could be stripped with ammonium thiocyanate aqueous solutions, from which elemental palladium could potentially be recovered by the addition of hydrazine hydrate. The organic phase after stripping can be recycled for a continuous extraction-stripping operation. The extraction mechanism can be deduced based on FTIR spectrum and slope analysis while the mechanism of stripping can be explained by the principle of minimum charge density and Le Chatelier's principle. The proposed method was applied to extract palladium from real cyanide leaching liquor of Pd flotation concentrate with satisfactory results.

Keywords: Dodecyl dimethyl-2-phenoxyethyl ammonium bromide; Palladium; Alkaline cyanide solution; Solvent extraction.

INTRODUCTION

Extraction of palladium from ores is restricted to leaching in cyanide or chloride media. Subsequently, the leaching solutions are treated by zinc powder cementation or activated carbon adsorption for enrichment of palladium^{1,2} However, the content of palladium in zinc cementation concentrates is low, and it must be further refined by a long procedure. And the adsorption technique is very complicated and less selective in the presence of other coexisting impurity metal ions3. Fortunately, liquid/liquid solvent extraction not only can overcome these problems but also has a number of advantages, including simple technology, high production capacity, high selectivity and high product purity. As a result, studies on the direct solvent extraction of palladium from the leaching solutions have received much attention. Early studies on the solvent extraction of palladium mainly involved the extraction of palladium in aqueous acid solution. Chloride is the most common media into which all the precious metals, except silver, can be efficiently brought into solution. A number of studies on the extraction of palladium from hydrochloric acid solution have been carried out, and many different extraction systems have been examined, including oxime derivatives^{4,5}, 8-hydroyquinoline derivatives⁶, neutral organophosphorus compound⁷, dialkyl, sulphoxide ⁸⁻¹¹ and phosphonium derivatives12 and so on.

In 1986, Mooiman¹³ reported that Au(CN)₂⁻ could be extracted directly from alkaline cyanide solution by modified amines. Following this report, a number of studies on the extraction of Au(CN)₂⁻ from alkaline cyanide solution have been carried out, and many different extraction systems have been examined. Various extractants, such as amines derivatives¹⁴⁻¹⁵, guanidine derivatives¹⁶ and alkyl phosphorus esters¹⁷, etc., have been suggested to be suitable for gold(I) solvent extraction. In our group, we had studied a new extraction system to recover Au(I) directly from the alkaline cyanide solution. By adding quaternary ammonium salts cetyl trimethyl ammonium bromide (CTAB) with an equal molar ratio of CTAB versus Au(CN)₂⁻ directly into the aurous aqueous phase in advance and them using tributyl phosphate (TBP) as extractant for extraction of Au(CN)₂⁻ from alkaline cyanide solution¹⁸⁻²⁰.

Unlike the extraction of Au(CN)₂; the potential for recovery of palladium and other noble metals from their alkaline cyanide solutions by solvent extraction method is largely unexplored². A literature survey of the above requirements revealed very little relevant information. In our group, we have studied the extraction of Pd(CN)₄² using Benzyl dimethyl-n-dodecylammonium chloride(BDMDC)²¹. Almost all of the palladium in the aqueous phase was transferred into the organic phase when a certain amount of extractant was added. However, the procedure of palladium(II) extraction was in the single metal system, the possible interferences was not studied, which limited further research for industrial application. Up to now, no report has been found to extract palladium from real cyanide leaching liquor of Pd floation concentrate. Here, we report our selectivity studies on novel Pd(II) extractants over Fe(III), Co(III), Ni(I) and Cu(I) from alkaline cyanide medium. Various parameters affecting the percentage extraction of palladium(II), such as the concentrations of long-chain alcohols, the concentrations of extractant, contact time, phase ratio (O/A), initial palladium concentration in aqueous phase, aqueous solution pH and stripping agent, were investigated. This study provides a novel route to extract palladium directly from alkaline cyanide solution. The proposed procedure was applied to extract palladium from real cyanide leaching liquor of Pd flotation concentrate.

EXPERIMENTAL

Instruments and Reagents

A Z-2000 polarized zeeman atomic absorption spectrophotometer (Hitachi High-Technologies Corporation, Japan) was used to measure the concentration of Pd(II). The operating conditions were carried out according to the recommendations of manufacturer. The wavelengths selected were as follows: Pd 247.6 nm. A Fourier transform infrared spectrometer (FTIR, Thermo Nicolet 360-FTIR) was used for recording the FTIR spectra of all samples. The pH values were determined with a PHS-3C precision pH meter (REX Instrument Factory, Shanghai, China). Dodecyl dimethyl-2-phenoxyethyl ammonium bromide (DDPB), ammonium thiocyanate (NH,SCN), n-pentanol and benzene (analytical grade) were purchased from Beijing Chemical Reagent Co. Pd(CN)₄² and real cyanide leaching liquor were supplied by Yunnan Gold Group Co. Table 1 showed the typical chemical composition of cyanide leaching liquor from Pd flotation concentrate in Yunnan Da-Li region of China. Other chemicals were all commercially available reagents of analytical grade. N-pentanol was chosen as a modifier. The organic phase was prepared by dissolving a weighed amount of DDPB in benzene with or without a modifier. The aqueous phase was prepared by diluting $Pd(CN)_{4}^{2-}$ in ultra-pure water.

General extraction procedure

Equal volumes (80 mL) of both phases were mixed and vigorously shaken for 3 min, which was sufficient enough to attain equilibrium in a preliminary experiment. After phase separation, the concentration of metal ion in aqueous solution was determined by an atomic absorption photometer and concentration of metal ion in the organic phase was calculated by mass balance. These results were further used to estimate the extraction efficiency of metal. Typically, the volume percentage of n-pentanol in the organic phase was 30% (v/v). The pH of the aqueous solution was adjusted to about 10.5. Pd(II) was extracted by 0.01 M DDPB+ 30% (v/v) n-pentanol in benzene. The experiment was carried out at room temperature (25 ± 1 °C).

RESULTS AND DISCUSSION

Effect of modifiers content on the extraction

Several long-chain alcohols were tested for their usage as modifiers for the extraction of Pd(CN)₄²⁻. The parameters of experiments were fixed: initial Pd(II) concentration in the aqueous phase, 100 mg·L⁻¹; DDPB concentration in the organic phase, 0.01 M; initial pH in aqueous solution, 10.5; organic/aqueous

(O/A) phase ratio, 1.0; and mixing time, 3 min. The results are summarized in Fig.1. It illustrates that long-chain alcohols have an obvious effect on the extraction process. Without long-chain alcohols, the percentage extraction of palladium is lower than 50%. The extraction efficiency increases significantly when long-chain alcohols content in the organic phase is increased from 10 to 30% (v/v). When their content in the organic is 30% (v/v), the extraction percentage of palladium is higher than 75%. Further increasing long-chain alcohols content from 30 to 50% (v/v), the percentage extraction of palladium remains slightly increases. N-pentanol is the most appropriate modifier for the extraction of Pd(II). When the volume percentage of n-pentanol in the organic is 30 % (V/V), the percentage extraction of Pd(II) is higher than 98%. The addition of long-chain alcohols remarkably enhances the extraction efficiency of the extraction system. Furthermore, it has been observed that the separation of organic and aqueous phases was very difficult and more than 24 hours were needed for the complete separation of two phases. By comparison, the addition of 30% (v/v) n-pentanol facilitates the separation of two phases, leading to the separation time of two phases less than 3 minutes.

Table 1. Chemical compo	sition of the cyanide lead	ing liquor from Pd flotation	n concentrate in Yunnan Da-Li (YD, PRC)

Metals	Pd(CN) ₄ ²⁻	Fe(CN) ₆ ³⁻	Co(CN) ₆ ³⁻	Ni ₂ (CN) ₆ ⁴⁻	Cu(CN) ₄ ³⁻
Mining leaching liquor (mg/L)	85.2	14.3	6.7	3.4	7.6

The addition of n-pentanol into the organic phase not only contributed to the increase of the extraction percentage of palladium, but also shortened tremendously the separation time of two phases. This means that n-pentanol was used as phase modifiers to prevent emulsions or third phases forming during the extraction.

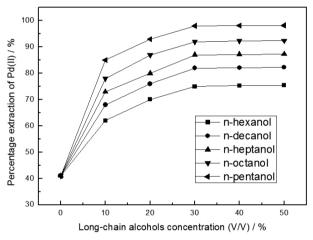


Fig. 1. Effect of different long-chain alcohols on the extraction percentage

Effect of extractant concentration on the extraction

To study the effect of DDPB concentration on the Pd(II) extraction efficiency, experiments were performed on conditions of initial Pd(II) concentration, 100 mg·L⁻¹; phase ratio (O/A), 1.0; pH in aqueous solution, 10.5; the volume percentage of n-pentanol in the organic, 30 % (V/V); and equilibrium time 3 min. The experimental results are shown in Fig.2. It illustrates that DDPB concentration has an obvious effect on the extraction process. The extraction efficiency increases significantly when DDPB concentration is 0.01 M. The extraction efficiency is 98.3% when DDPB concentration is 0.01 M. However, further increase of the DDPB concentration from 0.01 to 0.02 M does not result in a clear increase of the extraction efficiency.

In addition, the percentage extraction of Pd(II) is zero, when no DDPB is added in the organic phase, indicating that n-pentanol cannot extract Pd(CN)₄²⁻ by itself, but it can positively improve Pd(II) extraction with DDPB.

Effect of contact time on the extraction

To investigate the effect of contact time of organic and aqueous phases on Pd(II) extraction, the parameters of experiments were fixed: initial Pd(II) concentration, 100 mg·L⁻¹; phase ratio (O/A), 1.0; initial pH in aqueous solution, 10.5; the volume percentage of n-pentanol in the organic, 30% (V/V); and DDPB concentration in the organic phase was 0.01 M. The results are plotted in Fig.3, which shows that contact time of organic and aqueous phases has a remarkable effect on Pd(II) extraction. The two phases were shaken for a period ranging from 1 to 6 min. As time increases from 1 to 3 min, the percentage extraction of Pd(II) raises from 82 to 98.3 %. Further increasing contact time from 3 min to 6 min, the percentage extraction of Pd(II) remains almost constant. Extraction equilibrium can be established within 3 min. Therefore, the minimum period of equilibration required for the quantitative extraction of Pd(II) was found to be about 3 min. Furthermore, the equilibrium time is shorter at higher concentration of n-pentanol in the organic phase. The experiments further verify that the addition of n-pentanol in the organic phase can shorten the phase separation time.

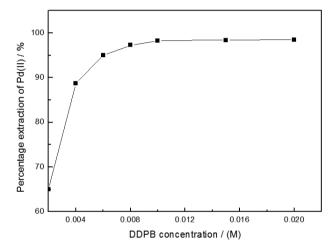


Fig. 2. Effect of extractant concentration on the extraction of Pd(II)

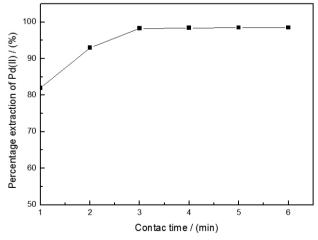


Fig. 3. Effect of contact time on extraction of Pd(II)

Effect of phase ratio (O/A) on the extraction

In order to investigate the effect of phase ratio (O/A) on Pd(II) extraction, a series of the following experiments were performed. Conditions of the extraction process were as follows: initial Pd(II) concentration, 100 mg·L⁻¹; initial pH in aqueous solution, 10.5; DDPB concentration in the organic phase, 0.01M; the volume percentage of n-pentanol in the organic, 30 % (V/V); and mixing time, 3 min. The results are plotted in Fig.4. As can be seen from Fig.4, by increasing phase ratio (O/A) from 0.25 to 1.0, the percentage extraction of Pd(II) increasing from 45.1 to 98.3 %. When phase ratio (O/A) is over 1.0, the percentage extraction of Pd(II) will remain constant. Therefore, Pd(II) can be extracted efficiently by controlling organic/ aqueous (O/A) phase ratio, 1.0.

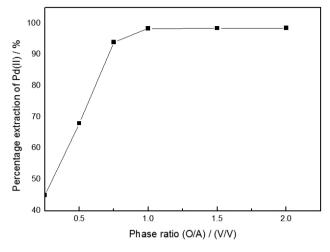


Fig. 4. Effect of phase ratio (O/A) on extraction of Pd(II)

Effect of palladium concentration in the aqueous phase on the extraction

The palladium concentration of cyanide leaching solution in industry was very low, only about 20 mg·L⁻¹ to 200 mg·L⁻¹ The palladium concentration depends on the ore grade and the leaching process parameters. The influence of the variation of the initial Pd(II) concentration in the aqueous phase on the extraction has been studied. These tests were carried out with an initial pH in aqueous solution, 10.5; DDPB concentration in the organic phase, 0.01M; the volume percentage of n-pentanol in the organic, 30 % (V/V); and mixing time, 3 min. The results are presented in Fig.5. As can be seen in Fig. 5, with increasing initial palladium(II) concentration from 20 to 100 mg·L⁻¹, the percentage extraction of palladium merely has a slight decreases(from 99.5 to 98.3%). Further increasing initial palladium(II) concentration from 100 to 250 mg·L⁻¹, the percentage extraction of palladium decreases rapidly (from 98.3 to 78.1%).

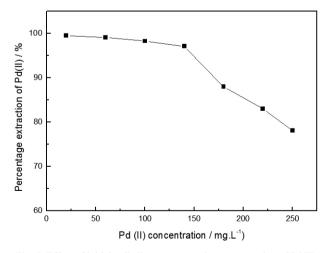


Fig. 5. Effect of initial palladium concentration on extraction of Pd(II)

Effect of aqueous solution pH on the extraction

The extraction of palladium from cyanide solutions at different pH value was also investigated. Experiments were conducted to investigate the effect of aqueous solution pH on palladium extraction for initial palladium concentration, 100 mg·L⁻¹; DDPB concentration, 0.01 M; the volume percentage of n-pentanol in the organic, 30 % (V/V); phase ratio (O/A), 1.0; and equilibrium time 3 minutes. The results percentage extraction of Pd(II) versus equilibrium pH are shown in Fig.6. As shown in fig. 6, the percentage extraction of palladium does

not change much when the pH value is below 11.0. Under such conditions almost all of the palladium (>98%) was transferred into the organic phases. With the pH of aqueous phase further increases, the percentage extraction of palladium decreases dramatically. Given that the pH value of the palladium cyanide leaching solution in industry is usually in the range of 9 to 11^{22} , the initial pH of the aqueous phase was selected in this study to be 10.5.

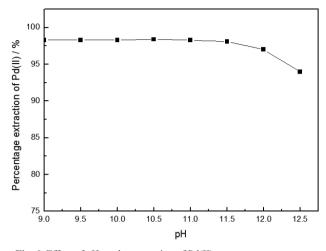


Fig. 6. Effect of pH on the extraction of Pd(II)

Palladium stripping from loaded organic phases by NH₄SCN

In the present work, NH_4SCN solution was employed as the stripping reagent of palladium loaded organic phase. The stock palladium-loaded organic phase was prepared by the same extraction procedure as described above.

The following parameters were fixed: palladium concentration in loaded organic phase, 98 mg·L⁻¹; organic / aqueous (O/A) phase ratio, 4.0; and mixing time of two phases, 5 min. Fig.7 showed the effect of NH₄SCN concentration in the aqueous phase on the stripping of Pd(II). As shown in Fig.7, with the increase of NH₄SCN concentration, the percentage stripping of Pd(II) increased significantly before the NH₄SCN concentration was lower than 0.2M. Further increasing NH₄SCN concentration, the percentage stripping of Pd(II) has changed little. At this stage, most of Pd(II) (>96%) was transferred into the aqueous phase. This means that NH₄SCN is an excellent stripping agents from a loaded organic phase of DDPB-n-pentanol system.

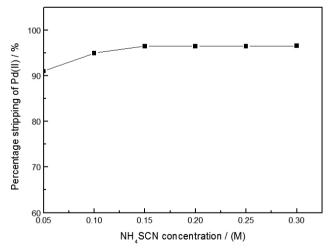


Fig. 7. Effect of stripping reagent concentration on the stripping of Pd(II)

The reduction of Pd(CN)₄²⁻ after stripping

Palladium(II) in the NH_4SCN strip product solution should be finally isolated as palladium metal. Hydrazine hydrate was employed to reduce palladium(II) from the NH_4SCN stripping solutions. It was found that a dark precipitate formed in the aqueous phase upon adding a certain amount of hydrazine hydrate solution. The results are plotted in Fig.8. As can be seen from Fig.8, the reduction percentage increases as hydrazine hydrate concentration increases. When the concentration of hydrazine hydrate reaches 0.5% (w/w), the percentage reduction of Pd(II) approaches 99%. Ammonium oxalate and sodium sulfite was found also to be capable of reducing Pd(II) to Pd metal, but the reduce rate was much slower than that of hydrazine hydrate. Hydrazine hydrate is obviously an efficient reducing agent. The obtained palladium metal powder can be isolated by filtration.

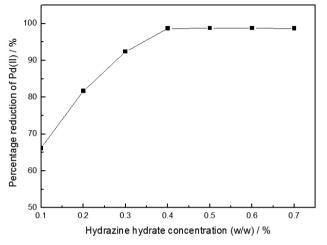


Fig. 8. Effect of hydrazine hydrate concentration on the reduction of Pd(II)

The reuse behavior of the organic phase after stripping

It is important that the organic phase can be reused after the stripping process for economical and environmental reasons. In the present work, the reuse of the organic phases after palladium stripping was investigated. For continuous operation, the organic phase should be reproduced after a stripping process. The organic phase after palladium stripping was contacted with 2.0 M KBr solutions for regeneration. To investigate the reuse of DDPB-n-pentanol system, the regenerated organic phase was used to extract another alkaline cyanide solution with 100 mg L⁻¹ Pd(II). The results show that most of Pd(II) (>98%) could be extracted into the recycled organic phase and the recovery ratio of Pd(II) was more than 95.5%. With further cycles (totally 6 cycles), the extraction percentage without significant loss and the recovery ratio of Pd(II) was always more than 95.0% in the processes. Figure 9 presented the obtained results. It is concluded that the reuse of the organic phase for industrial application is possible.

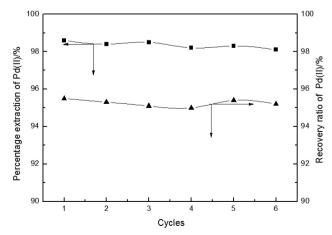


Fig. 9. The extraction behavior of the regenerated organic phase

Experiments with Real Cyanide Leaching Liquor from Pd flotation concentrate

Experiments with a real cyanide leaching solution of Pd flotation concentrate in Yunnan Da-Li region of China were also carried out, and the results were shown in Table 2. From the results obtained in Table 2, the yield of of Pd(II) extraction amounts to 99.1%, whereas that of Fe(III),Co(III),Ni(I) or Cu(I) is

lower than 4%. By calculation, the separation factors of Pd(II) and other metal ions are over 2.0×10^3 , indicating that the selectivity of palladium extraction in the presence of other metals is higher¹². Palladium can be separated efficiently by DDPB over base metals (Fe ,Co, Ni and Cu) from alkaline cyanide medium. According to the principle of minimum charge density, a large size anion with small surface charge density was easier to be extracted into the organic phase20. The extractive selectivity for different metal ions followed the order of $Pd(CN)_4^{2}>Fe(CN)_6^{3} \approx Co(CN)_6^{3}> Ni_2(CN)_6^{4} > Cu(CN)_4^{3}$. The palladium stripping efficiency of 97.2% could be reached with

NH₄SCN concentration, 0.2 M; phase ratio(O/A), 4.0; and retention time of 5 minutes

Experiments with real evanide leaching liquor indicated that there was no more difference of extraction of Pd(II) between, with, or without other metal ions in the alkaline cyanide solution. Almost all of Pd(II) could be transferred into the organic phase, Fe(III),Co(III),Ni(I) and Cu(I) were poorly extracted by DDPB, which demonstrated that other metal ions had hardly any influence on the Pd(II) extraction. It is concluded that extraction of palladium with DDPB from alkaline cyanide solutions is efficient and highly selective, the DDPB system can be applied to extract palladium from real cyanide leaching liquor of Pd flotation concentrate.

	Table2. Extraction Pd	m	from	leaching	solution	ofPd	I flotation concentrate
--	-----------------------	---	------	----------	----------	------	-------------------------

Metals	Pd (CN) ₄ ²⁻	Fe (CN) ₆ ³⁻	Co (CN) ₆ ³⁻	Ni ₂ (CN) ₆ ⁴⁻	Cu (CN) ₄ ³⁻
Extraction percentage(%)	99.1	3.9	3.8	1.8	1.2
Separation factor($\beta_{Pd/M}$)		2.7×10 ³	2.8×10 ³	6.0×10 ³	9.1×10 ³

Slope analysis

Pd(II) was extracted in systems containing 0.002 to 0.020M DDPB with 30% (v/v) n-pentanol in the organic phase. At up to 0.010M DDPB in the organic phase, a linear increase in the extraction of Pd(II) was observed. At 0.010M DDPB in the organic phase, 98.3% of Pd(II) was extracted. The ratio of metal ion to DDPB in the extracted species was determined by plotting logD (D: distribution ratio) versus log[DDPB] at fixed pH.

The mechanism for Pd(II) extraction from cyanide medium using DDPB was deduced to be:

$$Pd(CN)^{2-}_{4(aq)} + nDDP^{+}_{(org)} \leftrightarrow [(DDP^{+})_{n} Pd(CN)^{2-}_{4}]_{(arg)}$$
(1)

The subscripts aq and org denote the species in the aqueous and organic phases, respectively. The equilibrium constant can be written:

$$\mathbf{K}_{\mathrm{S}} = \frac{\left[\left(\mathrm{DDP}^{+}\right)_{\mathbf{n}} \mathrm{Pd}\left(\mathrm{CN}\right)_{4}^{2-}\right]_{(\mathrm{org})}}{\left[\mathrm{Pd}\left(\mathrm{CN}\right)_{4}^{2-}\right]\left[\mathrm{DDP}^{+}_{(\mathrm{org})}\right]^{\mathbf{n}}}$$
(2)

Taking the log of both sides and rearranging:

Г

$$logD = logK_{s} + nlog[DDP^{+}_{(org)}]$$
(3)

Where D is the distribution ratio for palladium(II). The palladium(II) distribution ratio (D) between the organic and aqueous phase was calculated as the ratio of total palladium (II) concentration in both phases:

$$D = \frac{\left[Pd(CN) \frac{2^{-}}{4} \right]_{(org)}}{\left[Pd(CN) \frac{2^{-}}{4} \right]_{(aq)}}$$
(4)

Hence, a log D versus log[DDP $^+$ (org)] plot, will have a slope equal to n. As can be seen in Fig.10, when DDPB concentration is less than 0.011 M, logD is a linear function against log[DDPB] with a slope of 2.13. From the results of Fig.10 and Eq.(3), the constant n is proposed to be 2, which means there might be two DDPB molecules were involved in the formation of the extracted species. The composition of the extracted species could be 1:2 for $Pd(CN)_{4}^{2}$ and DDPB. So the extraction of Pd(II) by DDPB may be depicted as:

$$\operatorname{Pd}(\operatorname{CN})_{4}^{2-} + 2 \operatorname{DDP}_{(\operatorname{org})}^{+} \leftrightarrow \left[\left(\operatorname{DDP}_{+}^{+} \right)_{2} \operatorname{Pd}\left(\operatorname{CN}_{4}^{2-} \right)_{(\operatorname{org})} \right]_{(\operatorname{org})}$$
(5)

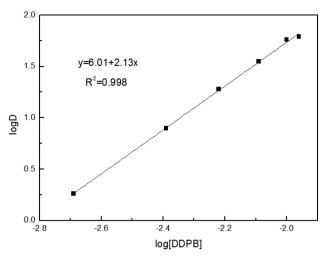


Fig. 10. Plot of Log D versus Log [DDPB]

Infrared spectrum analysis

Extracted species of Pd(II)-DDPB may be prepared by following procedure: 0.1 M DDPB in benzene and n-pentanol was shaken with 2.0 g·L⁻¹ Pd(CN)₄²⁻ aqueous solution (initial pH in aqueous solution, 10.5) until a saturated extraction organic phase was obtained. After removing benzene and n-pentanol by distillation, the extracted species was obtained. The FTIR spectrum images of DDPB and that of the extracted species are shown in Fig.11. The broad absorption peak at 3380cm⁻¹ is associated with the asymmetric and symmetric stretching vibrations of the -OH group of absorbed water molecules. The strongest absorption peaks in 2925 and 2850 cm⁻¹ attributed to stretching vibrations of the C-H bond of -CH, and -CH, group of DDPB. The weak peaks from 1500 to 1640 cm⁻¹ originated from the $\tilde{C} = C$ and C-C bond. The C-N skeletal stretching vibrations observed at 1057 cm⁻¹ for DDPB. In extracted species of Pd(II)-DDPB, the characteristic absorption of C-N stretching vibration appears at 1056 cm⁻¹ and it does not shift remarkably. This suggested that DDPB is not coordinated with palladium(II) through the N atom. FTIR spectroscopy reveals that DDPB coordination environment was the same before and after extraction, no specific interaction such as coordination occurs between the palladium ions and DDPB extractant. On the basis of FTIR spectrum and slope analysis, the mechanism of extraction Pd(CN),²⁻ from alkaline cyanide solution with DDPB follows an ion-association mechanism.

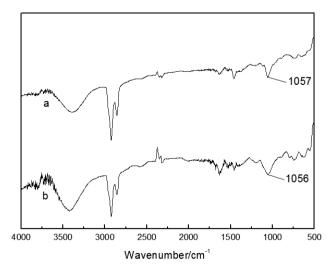


Fig. 11. Infrared spectrum of DDPB(a) and the extracted species(b)

The possible mechanism of stripping

 NH_4SCN exists as NH_4^+ and SCN^- in the aqueous phase. It is well known that the large cation such as DDP^+ tends to combine with a large anion to form an easily extractable ion-pair. SCN^- is such a bulky anion. When NH_4SCN

aqueous solution was mixed with the palladium-loaded organic phase, competition occurred between SCN⁻ and Pd(CN)₄²⁻ for combination with DDP⁺ to form an ion-pair. Firstly, The stripping of the palladium by NH₄SCN is based on the principle of minimum charge density²³. Because the surface charge density of the SCN⁻ is lower than that of Pd(CN)₄²⁻, the interaction of SCN⁻ with DDP⁺ was stronger than that of Pd(CN)₄²⁻ with DDP⁺. Secondly, Le Chatelier's principle²⁴ readily accounts for the fact that stripping of the palladium is benefited by the increased concentration of SCN⁻ The concentration of SCN⁻ (0.2 M) in the aqueous phase was much higher than that of Pd(CN)₄²⁻ (0.001 M) in the organic phase, so when NH₄SCN aqueous solution contacted with the palladium loaded organic phase, most Pd(CN)₄²⁻ could be replaced by the SCN⁻. The stripping reaction for the NH₄SCN system might be as follows:

$$[(DDP^{+})_{2}][Pd(CN)]_{4}^{2-}]_{(org)} + 2 SCN^{-}_{(aq)}$$

$$\rightarrow 2[DDP^{+}][SCN^{-}]_{(org)} + Pd(CN)]_{4}^{2-}_{(aq)}$$
(6)

(where aq and org represent the aqueous and organic phases, respectively). From this equation, one can deduce that the mechanism of stripping palladium from palladium-loaded organic phase follows an ion-exchange mechanism.

CONCLUSIONS

The direct extraction of palladium (II) from alkaline cyanide solution by DDPB was investigated. The percentage extraction of Pd(II) increases with increasing DDPB concentration, but decreases with the increase of initial palladium concentration. N-pentanol is the most appropriate modifier for the extraction of Pd(II). The extraction was quite fast and equilibrium could be established within 3 min. The results indicated that nearly all of the Pd(II) (>98%) was transferred from the aqueous phase into the organic phase. Over 96% of palladium(II) can be stripped effectively with 0.2 M of NH₄SCN solution. The organic phase after stripping can be recycled for a continuous extraction-stripping operation. The Pd(II) can easily be reduced and isolated by addition of hydrazine hydrate solution after it is stripped by NH₄SCN.

The relationship between the logD against log[DDPB] plot indicate that the stoichiometry of the extracted species is a 2:1 complex, namely, (DDP⁺), [Pd(CN), ²]. FTIR spectroscopy reveals that DDPB coordination environment was the same before and after extraction, no specific interaction such as coordination occurs between the palladium ions and DDPB extractant. The mechanism of extraction Pd(II) from alkaline cyanide solution with DDPB follows an ion-association mechanism. On the basis of the principle of minimum charge density and Le Chatelier's principle, the mechanism of stripping palladium from palladium-loaded organic phase follows an ionexchange mechanism. The proposed method was applied to extract palladium from real cyanide leaching liquor of Pd flotation concentrate in Yunnan Da-Li region of China. Palladium can be separated efficiently by DDPB over base metals (Fe ,Co, Ni and Cu) from alkaline cyanide medium. Our suggested extraction and stripping agents and recommended experimental conditions in this paper may provide a basis for industrial recovery of palladium from an alkaline cyanide solution.

ACKNOWLEDGEMENT

This work was financially supported by the National Natural Science Foundation of China (No.51264038), Science and Technology Support Program of China (2008BAB32B10) and Major State Basic Research Development Program of China (973 Program, No. 2014CB643406).

REFERENCES

- J. Y. Lee, B. Raju, B. N. Kumar, J. R. Kumar, H. K. Park and B. R. Reddy, Sep. Purif. Technol., 73, 213 (2010).
- C. N. Mpinga, S. M. Bradshaw, G. Akdogan, C. A. Snyders and J. J. Eksteen, *Miner. Eng.*, 55,11 (2014).
- C. N. Mpinga, S. M. Bradshaw, G. Akdogan, C. A. Snyders and J. J. Eksteen, *Hydrometallurgy*, **142**, 36 (2014).
- 4.- Y. F. Shen and W. Y. Xue, Sep. Purif. Technol., 56, 278 (2007).
- 5.- A. Cieszynska and M. Wisniewski, Sep. Purif. Technol., 73, 202 (2010).
- 5.- B. Cote and G. P. Demopoulos, Solvent Extr. Ion Exch., 12, 393 (1994).
- 7.- V. I. Men'shikov, I. Yu. Voronova, O. A. Proidakova, S. F. Malysheva, N. I. Ivanova, N. A. Belogorlova, N. K. Gusarova and B. A. Trofimov, *Russ.*

J. Appl. Chem., 82, 183 (2009). 8.- L. Pan, X. Bao and G. Gu, J. Min. Metall. Sect. B-Metall., 49, 57 (2013). Hydrometallurgy, 30, 291 (1992).

- 17.- M. B. Mooiman and J. D. Miller, Hydrometallurgy, 27, 29 (1991).
- 10.-Y. W. Li, G. B. Gu, H. Y. Liu, H. H. Y. Sung, I. D. Williams and C. K. Chang, Molecules, 10, 912 (2005).
- 11.- J. S. Preston and A. C. du Preez, Solvent Extr. Ion Exch., 20, 359 (2002).
- 12.- A. Cieszynska and M. Wisniewski, Sep. Purif. Technol., 80, 385 (2011).
- 13.- M. B. Mooiman, Hydrometallurgy, 16, 245 (1986).

9.- L. Pan and Z. D. Zhang, Miner. Eng., 22, 1271 (2009).

- 14.- P. A. Riveros, Hydrometallurgy, 24, 135 (1990).
- 15.- J. Z. Jiang, Y. F. He, H. C. Gao and J. G. Wu, Solvent Extr. Ion Exch., 23 (2005) 113-129.
- 16.-G. A. Kordosky, J. M. Sierakoski, M. J. Virnig and P. L. Mattison,
- 18.- X. J. Yang, X. L. Li, K. Huang, Q. Y. Wei, Z. J. Huang, J. Chen and Q. Y. Xie, Miner. Eng., 22, 1068 (2009).
- 19.-X. J. Yang, K. Huang, Q. Y. Wei, Z. J. Huang, J. Chen and J. G. Wu, Solvent Extr. Ion Exch., 26, 556 (2008).
- 20.-X. J. Yang, K. Huang, Z. J. Huang, Q. Y. Wei and J. Chen, Solvent Extr. Ion Exch., 25, 299 (2007).
- 21.- Y. Liu, J. F. Li, J. X Chen, Z.J. Huang and M. H. Liu, Asian J. Chem., 27, 385 (2015).
- 22.- J. Chen and K. Huang, Hydrometallurgy, 82, 164 (2006).
- 23.- L. H. Zou, J. Chen and Y. Huang, Hydrometallurgy, 72,31 (2004).
- 24.- B. Cŏté and G. P. Demopoulos, Solvent Extr. Ion Exch., 12, 393 (1994).